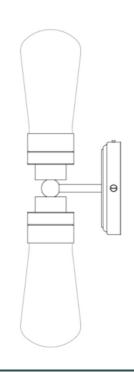


MLBWL103ANTBRSOP

Antique Brass







MATERIAL	Brass Glass
HEIGHT	12cm 4.72"
WIDTH DIAMETER	40cm 15.75"
LENGTH PROJECTION	14cm 5.51"
WEIGHT	1.7KG 3.75lbs
LAMP HOLDER	E27 or E26 *
MAX WATTAGE	6.5W x 2
VOLTAGE	220/240v or 110/120v*
IP RATING	65
CLASS PROTECTION	I
SHADE CODE	GLWP02 x 2
CABLE CHAIN BAR LENGT	n/a
CABLE TYPE	-

Fixing Bracket MLWB13 | Antique Brass

* Fixing bracket may differ for UL wired products.

7.5cm









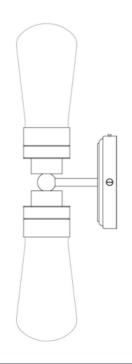


MLBWL103ANTSLVCL

Antique Silver







MATERIAL	Brass Glass
HEIGHT	12cm 4.72"
WIDTH DIAMETER	40cm 15.75"
LENGTH PROJECTION	14cm 5.51"
WEIGHT	1.7KG 3.75lbs
LAMP HOLDER	E27 or E26 *
MAX WATTAGE	6.5W x 2
VOLTAGE	220/240v or 110/120v*
IP RATING	65
CLASS PROTECTION	I
SHADE CODE	GLWP01
CABLE CHAIN BAR LENGT	n/a
CABLE TYPE	-

Fixing Bracket MLWB13 | Antique Silver

* Fixing bracket may differ for UL wired products.

7.5cm









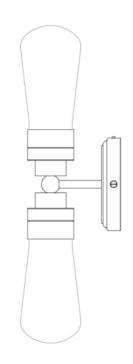


MLBWL103ANTSLVOP

Antique Silver







MATERIAL	Brass Glass
HEIGHT	12cm 4.72"
WIDTH DIAMETER	40cm 15.75"
LENGTH PROJECTION	14cm 5.51"
WEIGHT	1.7KG 3.75lbs
LAMP HOLDER	E27 or E26 *
MAX WATTAGE	6.5W x 2
VOLTAGE	220/240v or 110/120v*
IP RATING	65
CLASS PROTECTION	I
SHADE CODE	GLWP02 x 2
CABLE CHAIN BAR LENGT	n/a
CABLE TYPE	-

Fixing Bracket MLWB13 | Antique Silver

* Fixing bracket may differ for UL wired products.

7.5cm









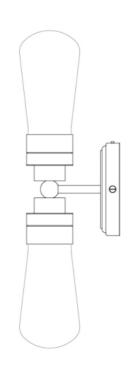


MLBWL103NATBRSCL

Natural Brass







MATERIAL	Brass Glass
HEIGHT	12cm 4.72"
WIDTH DIAMETER	40cm 15.75"
LENGTH PROJECTION	14cm 5.51"
WEIGHT	1.7KG 3.75lbs
LAMP HOLDER	E27 or E26 *
MAX WATTAGE	6.5W x 2
VOLTAGE	220/240v or 110/120v *
IP RATING	65
CLASS PROTECTION	I
SHADE CODE	GLWP01
CABLE CHAIN BAR LENGT	n/a
CABLE TYPE	-

Fixing Bracket MLWB13 | Natural Brass

* Fixing bracket may differ for UL wired products.









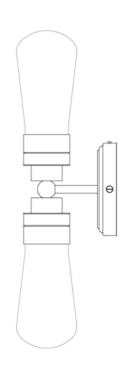


MLBWL103NATBRSOP

Natural Brass







MATERIAL	Brass Glass
HEIGHT	12cm 4.72"
WIDTH DIAMETER	40cm 15.75"
LENGTH PROJECTION	14cm 5.51"
WEIGHT	1.7KG 3.75lbs
LAMP HOLDER	E27 or E26 *
MAX WATTAGE	6.5W x 2
VOLTAGE	220/240v or 110/120v*
IP RATING	65
CLASS PROTECTION	I
SHADE CODE	GLWP02 x 2
CABLE CHAIN BAR LENGT	n/a
CABLE TYPE	-

Fixing Bracket MLWB13 | Natural Brass









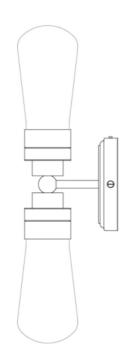


MLBWL103PCMBKCL

Matt Black







MATERIAL	Brass Glass
HEIGHT	12cm 4.72"
WIDTH DIAMETER	40cm 15.75"
LENGTH PROJECTION	14cm 5.51"
WEIGHT	1.7KG 3.75lbs
LAMP HOLDER	E27 or E26 *
MAX WATTAGE	6.5W x 2
VOLTAGE	220/240v or 110/120v *
IP RATING	65
CLASS PROTECTION	I
SHADE CODE	GLWP01
CABLE CHAIN BAR LENGT	n/a
CABLE TYPE	-

Fixing Bracket MLWB13 | Matt Black









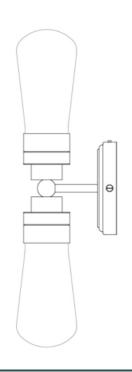


MLBWL103PCMBKOP

Matt Black







MATERIAL	Brass Glass
HEIGHT	12cm 4.72"
WIDTH DIAMETER	40cm 15.75"
LENGTH PROJECTION	14cm 5.51"
WEIGHT	1.7KG 3.75lbs
LAMP HOLDER	E27 or E26 *
MAX WATTAGE	6.5W x 2
VOLTAGE	220/240v or 110/120v *
IP RATING	65
CLASS PROTECTION	I
SHADE CODE	GLWP02 x 2
CABLE CHAIN BAR LENGT	n/a
CABLE TYPE	-

Fixing Bracket MLWB13 | Matt Black









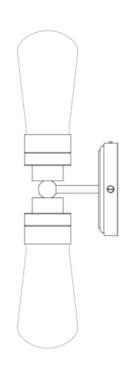


MLBWL103PCWTECL

White







MATERIAL	Brass Glass
HEIGHT	12cm 4.72"
WIDTH DIAMETER	40cm 15.75"
LENGTH PROJECTION	14cm 5.51"
WEIGHT	1.7KG 3.75lbs
LAMP HOLDER	E27 or E26 *
MAX WATTAGE	6.5W x 2
VOLTAGE	220/240v or 110/120v *
IP RATING	65
CLASS PROTECTION	I
SHADE CODE	GLWP01
CABLE CHAIN BAR LENGT	n/a
CABLE TYPE	-

Fixing Bracket MLWB13 | White

* Fixing bracket may differ for UL wired products.












MLBWL103PCWTEOP

White







MATERIAL	Brass Glass
HEIGHT	12cm 4.72"
WIDTH DIAMETER	40cm 15.75"
LENGTH PROJECTION	14cm 5.51"
WEIGHT	1.7KG 3.75lbs
LAMP HOLDER	E27 or E26 *
MAX WATTAGE	6.5W x 2
VOLTAGE	220/240v or 110/120v*
IP RATING	65
CLASS PROTECTION	I
SHADE CODE	GLWP02 x 2
CABLE CHAIN BAR LENGT	n/a
CABLE TYPE	-

Fixing Bracket MLWB13 | White

* Fixing bracket may differ for UL wired products.







