

MLBWL145ANTBRSCL

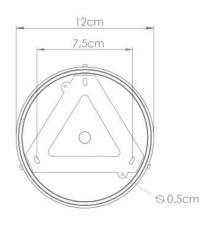
**Antique Brass** 





MATERIAL	Brass  Glass
HEIGHT	29cm   11.42"
WIDTH   DIAMETER	12cm   4.72"
LENGTH   PROJECTION	14.5cm   5.71"
WEIGHT	1KG   2.2lbs
LAMPHOLDER	E27 x 1
MAX WATTAGE	6.5W x 1
VOLTAGE	220/240v
IP RATING	65
CLASS PROTECTION	II
SHADE	GL186
FLEX   BAR   CHAIN LENGT	n/a
CABLE TYPE	-

Fixing Bracket MLWB17 | Antique Brass









MLBWL145ANTBRSOP

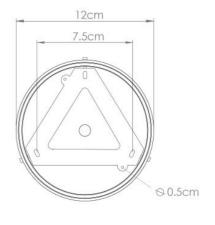
**Antique Brass** 





MATERIAL	Brass  Glass
HEIGHT	29cm   11.42"
WIDTH   DIAMETER	12cm   4.72"
LENGTH   PROJECTION	14.5cm   5.71"
WEIGHT	1KG   2.2lbs
LAMPHOLDER	E27 x 1
MAX WATTAGE	6.5W x 1
VOLTAGE	220/240v
IP RATING	65
CLASS PROTECTION	II
SHADE	GL187
FLEX   BAR   CHAIN LENGT	n/a
CABLE TYPE	-

Fixing Bracket MLWB17 | Antique Brass











MLBWL145ANTBRSPR


**Antique Brass** 





MATERIAL	Brass  Glass
HEIGHT	29cm   11.42"
WIDTH   DIAMETER	12cm   4.72"
LENGTH   PROJECTION	14.5cm   5.71"
WEIGHT	1KG   2.2lbs
LAMPHOLDER	E27 x 1
MAX WATTAGE	6.5W x 1
VOLTAGE	220/240v
IP RATING	65
CLASS PROTECTION	II
SHADE	GL188
FLEX   BAR   CHAIN LENGT	n/a
CABLE TYPE	-

### Fixing Bracket MLWB17| Antique Brass









MLBWL145ANTSLVCL

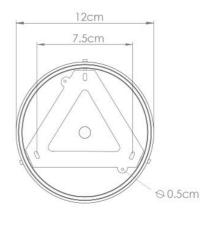
Antique Silver





MATERIAL	Brass  Glass
HEIGHT	29cm   11.42"
WIDTH   DIAMETER	12cm   4.72"
LENGTH   PROJECTION	14.5cm   5.71"
WEIGHT	1KG   2.2lbs
LAMPHOLDER	E27 x 1
MAX WATTAGE	6.5W x 1
VOLTAGE	220/240v
IP RATING	65
CLASS PROTECTION	II
SHADE	GL186
FLEX   BAR   CHAIN LENGT	n/a
CABLE TYPE	-

Fixing Bracket MLWB17 | Antique Silver











MLBWL145ANTSLVOP

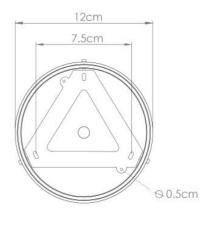
Antique Silver





MATERIAL	Brass  Glass
HEIGHT	29cm   11.42"
WIDTH   DIAMETER	12cm   4.72"
LENGTH   PROJECTION	14.5cm   5.71"
WEIGHT	1KG   2.2lbs
LAMPHOLDER	E27 x 1
MAX WATTAGE	6.5W x 1
VOLTAGE	220/240v
IP RATING	65
CLASS PROTECTION	II
SHADE	GL187
FLEX   BAR   CHAIN LENGT	n/a
CABLE TYPE	-

Fixing Bracket MLWB17 | Antique Silver











MLBWL145ANTSLVPR

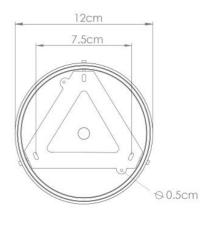
Antique Silver





MATERIAL	Brass  Glass
HEIGHT	29cm   11.42"
WIDTH   DIAMETER	12cm   4.72"
LENGTH   PROJECTION	14.5cm   5.71"
WEIGHT	1KG   2.2lbs
LAMPHOLDER	E27 x 1
MAX WATTAGE	6.5W x 1
VOLTAGE	220/240v
IP RATING	65
CLASS PROTECTION	II
SHADE	GL188
FLEX   BAR   CHAIN LENGT	n/a
CABLE TYPE	-

Fixing Bracket MLWB17 | Antique Silver











MLBWL145NATBRSCL

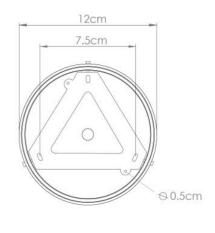
**Natural Brass** 





MATERIAL	Brass  Glass
HEIGHT	29cm   11.42"
WIDTH   DIAMETER	12cm   4.72"
LENGTH   PROJECTION	14.5cm   5.71"
WEIGHT	1KG   2.2lbs
LAMPHOLDER	E27 x 1
MAX WATTAGE	6.5W x 1
VOLTAGE	220/240v
IP RATING	65
CLASS PROTECTION	II
SHADE	GL186
FLEX   BAR   CHAIN LENGT	n/a
CABLE TYPE	-

Fixing Bracket MLWB17 | Natural Brass











MLBWL145NATBRSOP

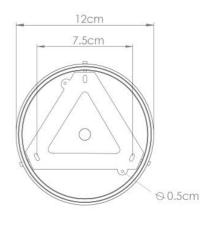
**Natural Brass** 





MATERIAL	Brass  Glass
HEIGHT	29cm   11.42"
WIDTH   DIAMETER	12cm   4.72"
LENGTH   PROJECTION	14.5cm   5.71"
WEIGHT	1KG   2.2lbs
LAMPHOLDER	E27 x 1
MAX WATTAGE	6.5W x 1
VOLTAGE	220/240v
IP RATING	65
CLASS PROTECTION	II
SHADE	GL187
FLEX   BAR   CHAIN LENGT	n/a
CABLE TYPE	-

Fixing Bracket MLWB17 | Natural Brass











MLBWL145NATBRSPR

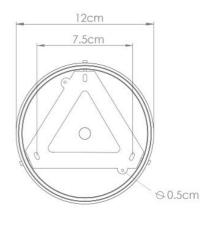
**Natural Brass** 





MATERIAL	Brass  Glass
HEIGHT	29cm   11.42"
WIDTH   DIAMETER	12cm   4.72"
LENGTH   PROJECTION	14.5cm   5.71"
WEIGHT	1KG   2.2lbs
LAMPHOLDER	E27 x 1
MAX WATTAGE	6.5W x 1
VOLTAGE	220/240v
IP RATING	65
CLASS PROTECTION	II
SHADE	GL188
FLEX   BAR   CHAIN LENGT	n/a
CABLE TYPE	-

Fixing Bracket MLWB17 | Natural Brass













MLBWL145PCMBKCL


Matt Black





MATERIAL	Brass  Glass
HEIGHT	29cm   11.42"
WIDTH   DIAMETER	12cm   4.72"
LENGTH   PROJECTION	14.5cm   5.71"
WEIGHT	1KG   2.2lbs
LAMPHOLDER	E27 x 1
MAX WATTAGE	6.5W x 1
VOLTAGE	220/240v
IP RATING	65
CLASS PROTECTION	II
SHADE	GL186
FLEX   BAR   CHAIN LENGT	n/a
CABLE TYPE	-

Fixing Bracket MLWB17 | Matt Black









MLBWL145PCMBKOP

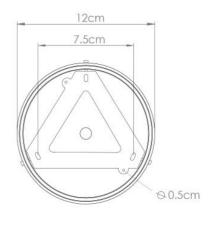
Matt Black





MATERIAL	Brass  Glass
HEIGHT	29cm   11.42"
WIDTH   DIAMETER	12cm   4.72"
LENGTH   PROJECTION	14.5cm   5.71"
WEIGHT	1KG   2.2lbs
LAMPHOLDER	E27 x 1
MAX WATTAGE	6.5W x 1
VOLTAGE	220/240v
IP RATING	65
CLASS PROTECTION	II
SHADE	GL187
FLEX   BAR   CHAIN LENGT	n/a
CABLE TYPE	-

Fixing Bracket MLWB17 | Matt Black











MLBWL145PCMBKPR

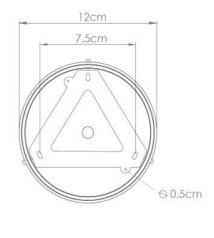
Matt Black





MATERIAL	Brass  Glass
HEIGHT	29cm   11.42"
WIDTH   DIAMETER	12cm   4.72"
LENGTH   PROJECTION	14.5cm   5.71"
WEIGHT	1KG   2.2lbs
LAMPHOLDER	E27 x 1
MAX WATTAGE	6.5W x 1
VOLTAGE	220/240v
IP RATING	65
CLASS PROTECTION	II
SHADE	GL188
FLEX   BAR   CHAIN LENGT	n/a
CABLE TYPE	-

Fixing Bracket MLWB17 | Matt Black











MLBWL145PCWTECL

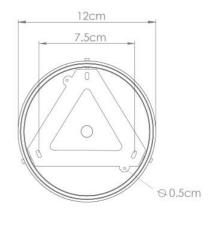
White





MATERIAL	Brass  Glass
HEIGHT	29cm   11.42"
WIDTH   DIAMETER	12cm   4.72"
LENGTH   PROJECTION	14.5cm   5.71"
WEIGHT	1KG   2.2lbs
LAMPHOLDER	E27 x 1
MAX WATTAGE	6.5W x 1
VOLTAGE	220/240v
IP RATING	65
CLASS PROTECTION	II
SHADE	GL186
FLEX   BAR   CHAIN LENGT	n/a
CABLE TYPE	-

### Fixing Bracket MLWB17 | White











MLBWL145PCWTEOP

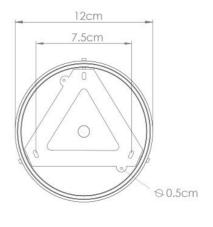
White





MATERIAL	Brass  Glass
HEIGHT	29cm   11.42"
WIDTH   DIAMETER	12cm   4.72"
LENGTH   PROJECTION	14.5cm   5.71"
WEIGHT	1KG   2.2lbs
LAMPHOLDER	E27 x 1
MAX WATTAGE	6.5W x 1
VOLTAGE	220/240v
IP RATING	65
CLASS PROTECTION	II
SHADE	GL187
FLEX   BAR   CHAIN LENGT	n/a
CABLE TYPE	-

Fixing Bracket MLWB17 | White











MLBWL145PCWTEPR

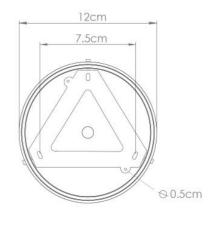
White





MATERIAL	Brass  Glass
HEIGHT	29cm   11.42"
WIDTH   DIAMETER	12cm   4.72"
LENGTH   PROJECTION	14.5cm   5.71"
WEIGHT	1KG   2.2lbs
LAMPHOLDER	E27 x 1
MAX WATTAGE	6.5W x 1
VOLTAGE	220/240v
IP RATING	65
CLASS PROTECTION	II
SHADE	GL188
FLEX   BAR   CHAIN LENGT	n/a
CABLE TYPE	-

### Fixing Bracket MLWB17 | White











MLBWL145POLBRSCL


**Polished Brass** 





MATERIAL	Brass  Glass
HEIGHT	29cm   11.42"
WIDTH   DIAMETER	12cm   4.72"
LENGTH   PROJECTION	14.5cm   5.71"
WEIGHT	1KG   2.2lbs
LAMPHOLDER	E27 x 1
MAX WATTAGE	6.5W x 1
VOLTAGE	220/240v
IP RATING	65
CLASS PROTECTION	II
SHADE	GL186
FLEX   BAR   CHAIN LENGT	n/a
CABLE TYPE	-

Fixing Bracket MLWB17 | Polished Brass











MLBWL145POLBRSOP


**Polished Brass** 





MATERIAL	Brass  Glass
HEIGHT	29cm   11.42"
WIDTH   DIAMETER	12cm   4.72"
LENGTH   PROJECTION	14.5cm   5.71"
WEIGHT	1KG   2.2lbs
LAMPHOLDER	E27 x 1
MAX WATTAGE	6.5W x 1
VOLTAGE	220/240v
IP RATING	65
CLASS PROTECTION	II
SHADE	GL187
FLEX   BAR   CHAIN LENGT	n/a
CABLE TYPE	-

Fixing Bracket MLWB17 | Polished Brass











MLBWL145POLBRSPR

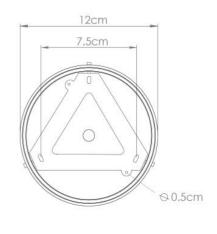
**Polished Brass** 





MATERIAL	Brass  Glass
HEIGHT	29cm   11.42"
WIDTH   DIAMETER	12cm   4.72"
LENGTH   PROJECTION	14.5cm   5.71"
WEIGHT	1KG   2.2lbs
LAMPHOLDER	E27 x 1
MAX WATTAGE	6.5W x 1
VOLTAGE	220/240v
IP RATING	65
CLASS PROTECTION	II
SHADE	GL188
FLEX   BAR   CHAIN LENGT	n/a
CABLE TYPE	-

Fixing Bracket MLWB17 | Polished Brass











MLBWL145SATBRSCL


Satin Brass





MATERIAL	Brass  Glass
HEIGHT	29cm   11.42"
WIDTH   DIAMETER	12cm   4.72"
LENGTH   PROJECTION	14.5cm   5.71"
WEIGHT	1KG   2.2lbs
LAMPHOLDER	E27 x 1
MAX WATTAGE	6.5W x 1
VOLTAGE	220/240v
IP RATING	65
CLASS PROTECTION	II
SHADE	GL186
FLEX   BAR   CHAIN LENGT	n/a
CABLE TYPE	-

### Fixing Bracket MLWB17 | Satin Brass











MLBWL145SATBRSOP

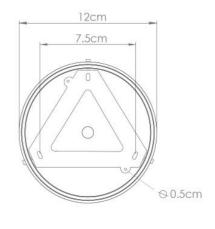
Satin Brass





MATERIAL	Brass  Glass
HEIGHT	29cm   11.42"
WIDTH   DIAMETER	12cm   4.72"
LENGTH   PROJECTION	14.5cm   5.71"
WEIGHT	1KG   2.2lbs
LAMPHOLDER	E27 x 1
MAX WATTAGE	6.5W x 1
VOLTAGE	220/240v
IP RATING	65
CLASS PROTECTION	II
SHADE	GL187
FLEX   BAR   CHAIN LENGT	n/a
CABLE TYPE	-

Fixing Bracket MLWB17 | Satin Brass











MLBWL145SATBRSPR







MATERIAL	Brass  Glass
HEIGHT	29cm   11.42"
WIDTH   DIAMETER	12cm   4.72"
LENGTH   PROJECTION	14.5cm   5.71"
WEIGHT	1KG   2.2lbs
LAMPHOLDER	E27 x 1
MAX WATTAGE	6.5W x 1
VOLTAGE	220/240v
IP RATING	65
CLASS PROTECTION	II
SHADE	GL188
FLEX   BAR   CHAIN LENGT	n/a
CABLE TYPE	-

Fixing Bracket MLWB17 | Satin Brass

